

Complaints received between Oct 1, 2010 and Sep 30, 2011

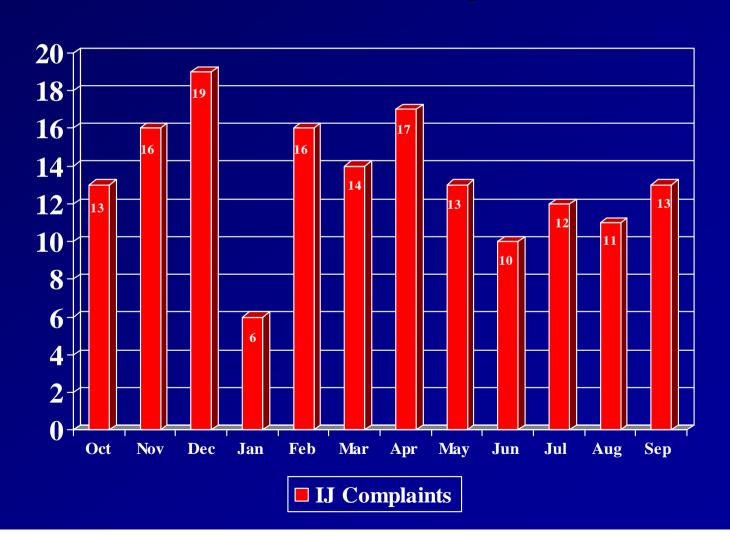
Complaints received: 159

Number of Judges involved: 89

Complaints closed: 144



Complaints received between Oct 1, 2010 and Sep 30, 2011





Resolution of complaints received between Oct 1, 2010 and Sep 30, 2011

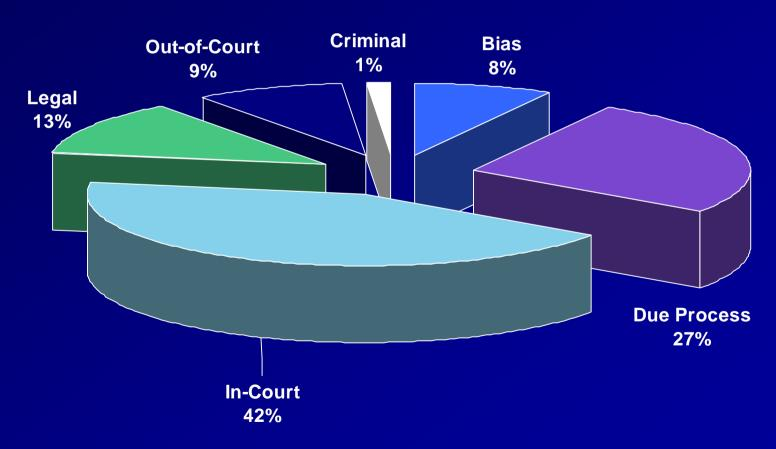
Resolved as	Complaints	%
Dismissed	53	37
Merits Related	16	
Not Substantiated	26	
Disproved	7	
Failure to state a claim	2	
Frivolous	2	
Concluded (e.g. retirement, resignation)	16	11
Disciplinary Actions*	2	1
Informal Actions	73	51

Total Number Resolved	144
Total Number Pending	15

^{*} For reporting purposes defined here as reprimand, suspension or removal



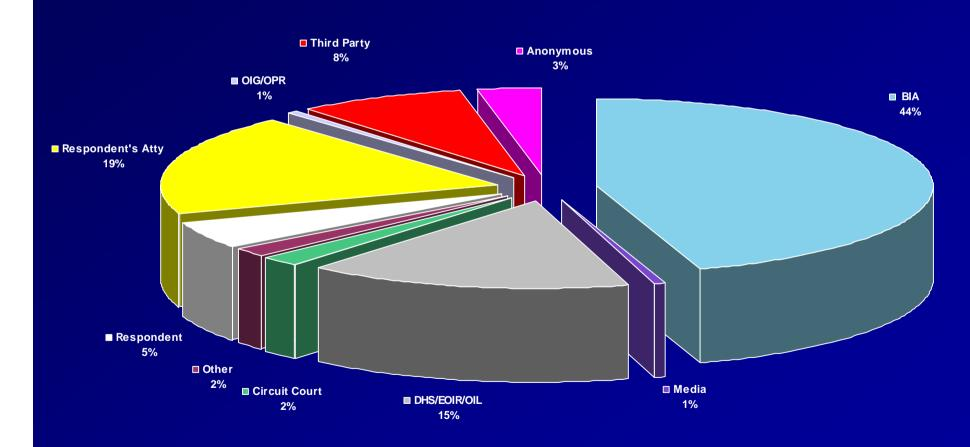
Basis of complaints received between Oct 1, 2010 and Sep 30, 2011*



^{*}Some complaints may have more than one basis.



Sources of complaints received between Oct 1, 2010 and Sep 30, 2011*



*Some complaints may involve more than one source.