

# Complaints received between Oct 1, 2011 and Sep 30, 2012

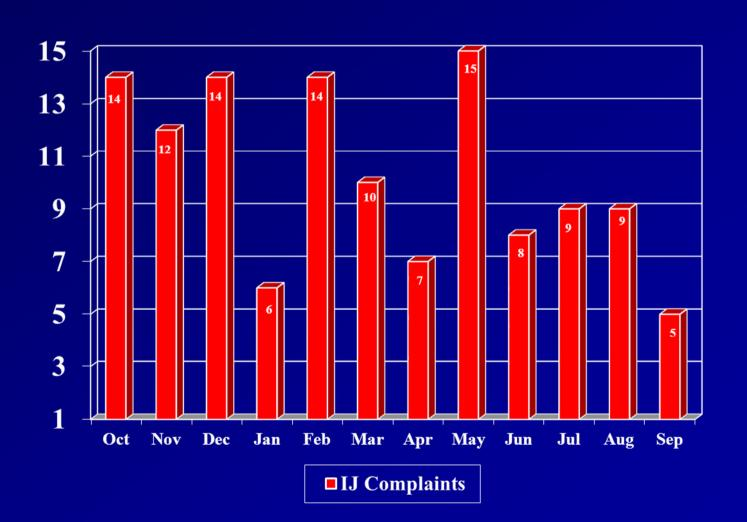
Complaints received: 123

Number of Judges involved: 69

Complaints closed: 116



# Complaints received Oct 1, 2011 thru Sep 30, 2012





### Resolution of complaints received between Oct 1, 2011 and Sep 30, 2012

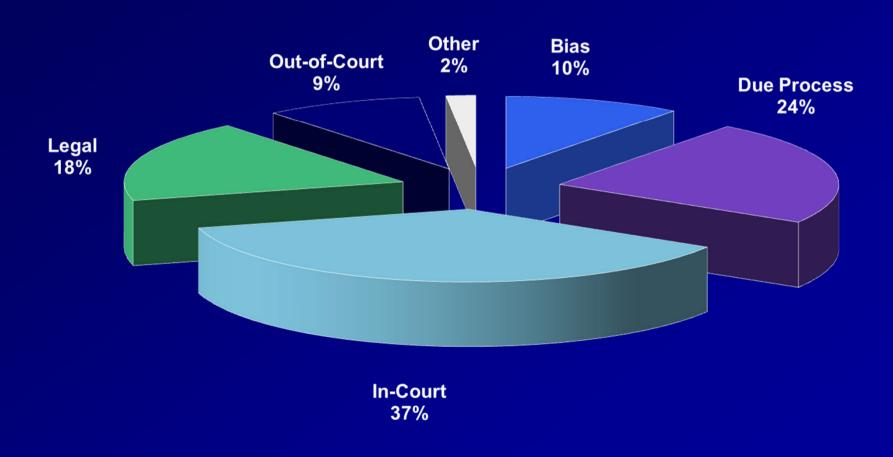
Resolved as	Complaints	%
Dismissed	45	40%
Not Substantiated	21	
Disproven	11	
Failure to State a Claim	1	
Frivolous	3	
Merits related	9	
Concluded (e.g. retirement, resignation)	14	12%
Formal Actions	4	1%
Informal Actions	53	47%

Total Number Resolved	116
Total Number Pending	7

<sup>\*</sup> For reporting purposes defined here as reprimand, suspension or removal



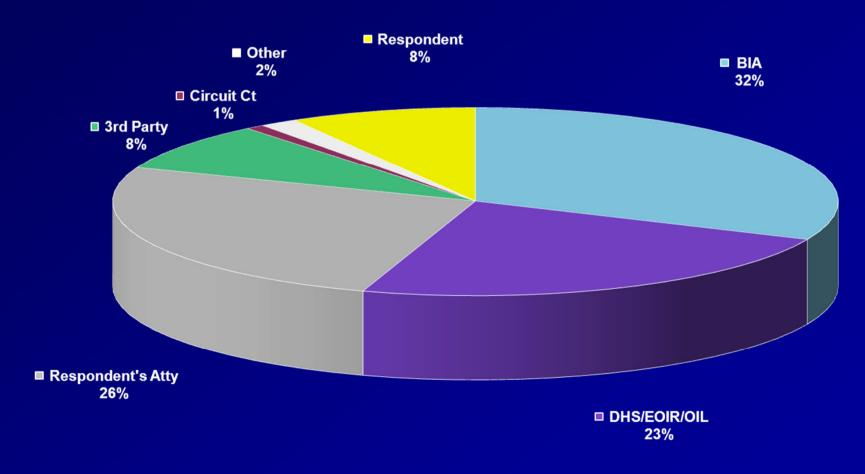
#### Basis of complaints received between Oct 1, 2011 and Sep 30, 2012\*



\*Some complaints may have more than one basis.



### Sources of complaints received between Oct 1, 2011 and Sep 30, 2012\*



<sup>\*</sup>Some complaints may involve more than one source.