

Complaints received between Oct 1, 2009 and Sep 30, 2010

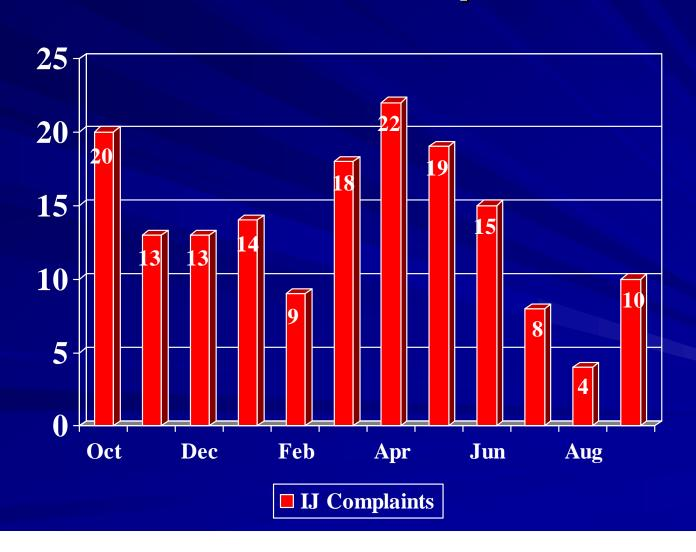
Complaints received: 166

Number of Judges involved: 88

Complaints closed: 152



Complaints received between Oct 1, 2009 and Sep 30, 2010





Resolution of complaints received between Oct 1, 2009 and Sep 30, 2010

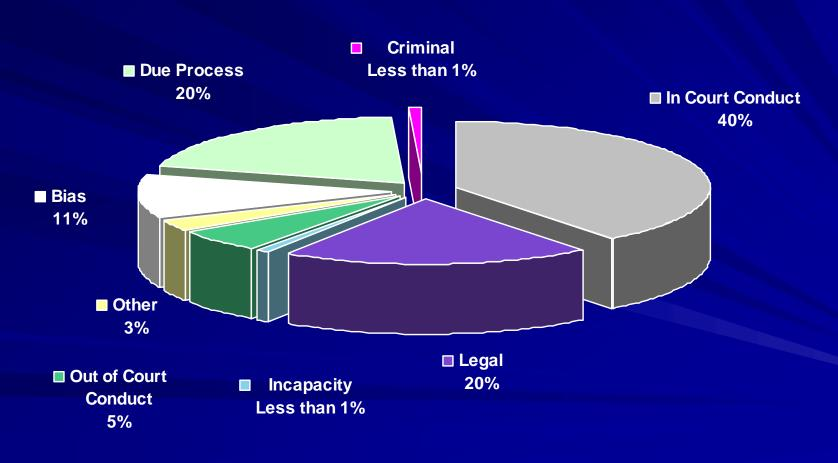
Resolved as	Complaints	%
Dismissed	51	34%
Failure to State a claim	8	
Merits Related	15	
Not Substantiated	23	
Disproved	4	
Frivolous	1	
Concluded (e.g. retirement, resignation)	21	14%
Disciplinary Actions*	2	1%
Informal Actions	78	51%

Total Number Resolved	152
Total Number Pending	14

^{*} For reporting purposes defined here as reprimand, suspension or removal



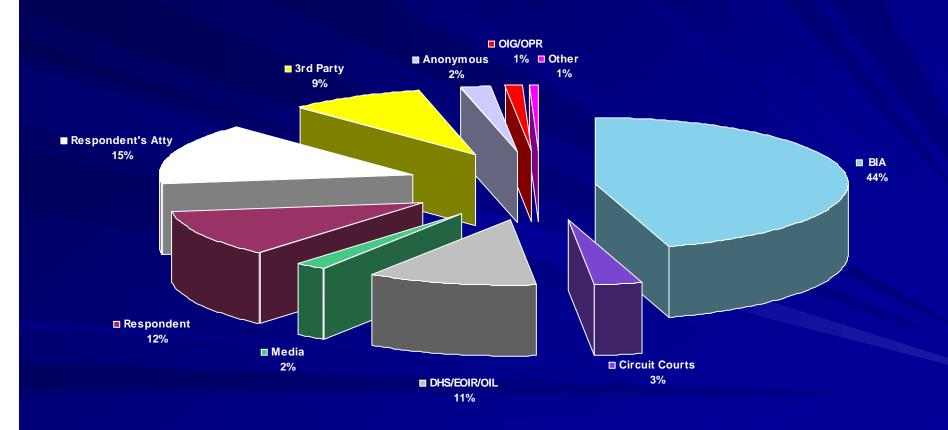
Basis of complaints received between Oct 1, 2009 and Sep 30, 2010*



*Some complaints may have more than one basis.



Sources of complaints received between Oct 1, 2009 and Sep 30, 2010*



*Some complaints may involve more than one source.