
Developing a National Capacity Building Network for American Indian, Alaska Native and Native Hawaiians

Rapid City, South Dakota June, 2010




Many Tribes, Many Cultures...











Facts

- Demographics
 - 560+ federally recognized tribes
 - 2.4 mil classify themselves as Al/AN
 - 4.9 million classify themselves as Al/AN alone or mixed
 - 65% to 70% Natives live off reservation but are still members of sovereign nations
 - We live in reservations, pueblos, villages, rancherias, rural areas and urban areas
 - Age-population is younger than general pop
 - 33% under age 18 vs. 26% all races
 - Median age 29 yrs v. 35 yrs all races

Facts

Education- level lower than national average

14% had a bachelor's degree

History- of colonization (traumas)

Boarding school

Loss of land and language

Gender

Includes multiple genders besides male/female

Social structure

Matrilineal, patrilineal, clans, kinships extended family structures

Violence

Violence-domestic, child sexual, rape

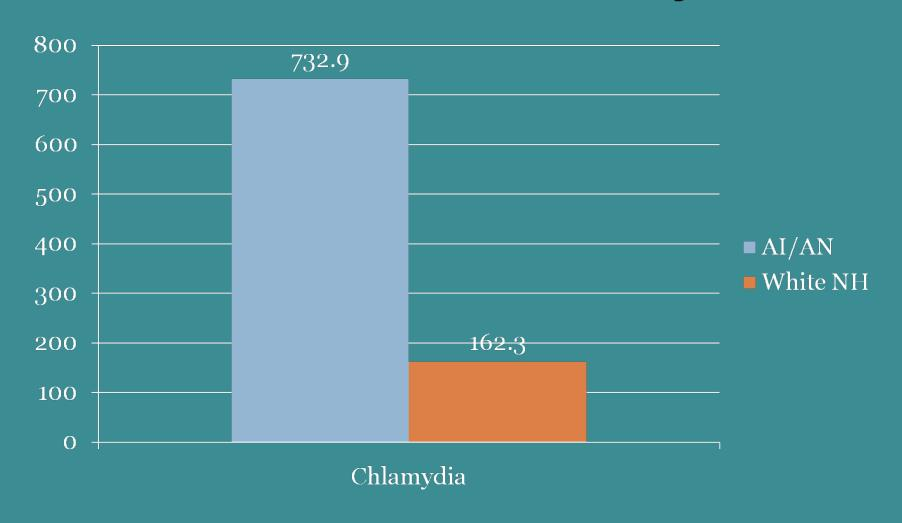
- Violent crime among Native women
 - 86 per 1,000 versus 35 per 1,000 (all races)
 - highest among all female ethnic categories
- Sexual Assault
 - Native Alaska women overrepresented in AK
 - (Caucasian1.28 per 1,000 & AN 8.86 per 1,000)
 - Rape/sexual assault
 - (5 per 1,000 ages 12 or older) compared to all races (2 per 1,000)

Biological risk factors

Native Specific Risk---High STD Rates

- Disproportionately affected by STDS
- Reported rates of Chlamydia,
 Gonorrhea, and Syphilis were 2-6 times higher than comparable rates for White
 Non Hispanics

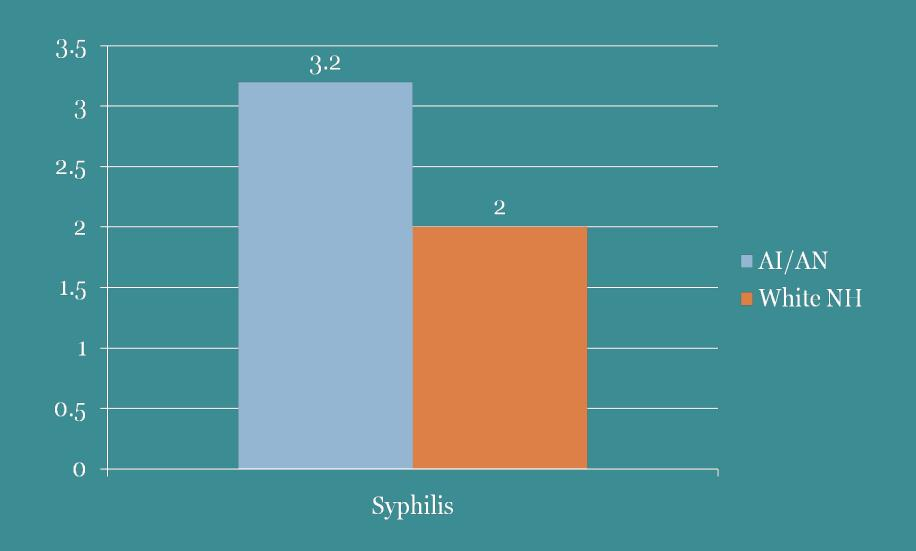
2007 Al/AN Chlamydia rates per IHS STD Rates – Chlamydia



2007 Al/AN Gonorrhea rates per 100,000



2007 Al/AN Secondary Syphilis (P&S) rates per 100,000



Substance Use

- Alcohol use and misuse
 - In 2002-2005, Natives more likely to have a past yr alcohol use disorder (10.7 v. 7.6)
- Drug use and misuse
 - In 2008, the rate of substance dependence or abuse for Al/ANs (12 yrs and older) was the highest at 11.1% v. 9% for whites
 - Increases in Natives using "meth"

Substance Use and HIV Transmission

- BOTH linked to high risk behaviors
 - Decreased inhibition
 - Alters perceptions
 - Interferes with body's use of vitamins/minerals used to maintain a health immune system
- Sexual contact among drug users
 - Multiple partners
 - Unprotected sex
 - Exchange sex for drugs
 - Needle sharing

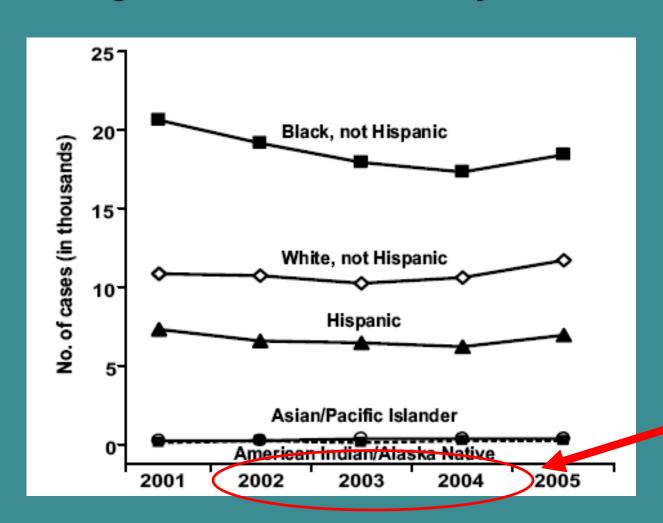
Substance Use and HIV Transmission

Adult/adolescents in 2007

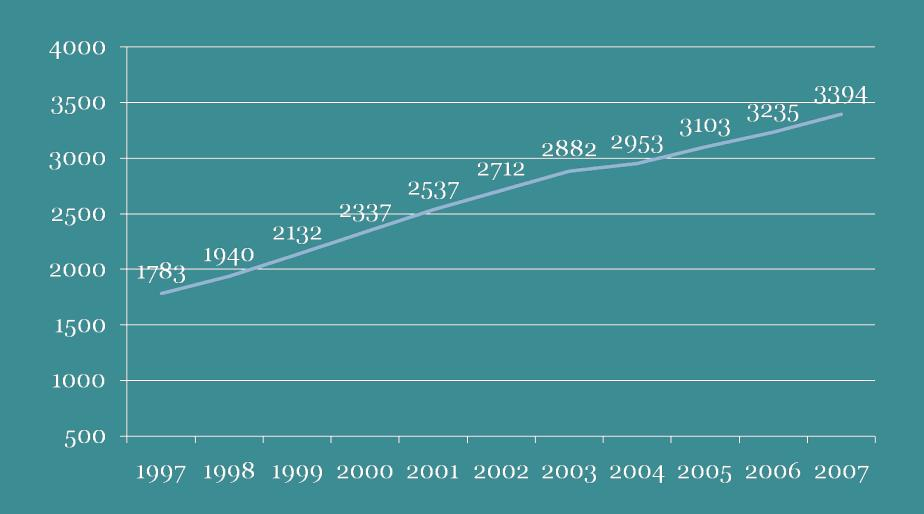
- 16% of reported HIV infection cases among Native men involve injection drug use
- 33% of reported HIV infection cases among Native women involve injection drug use

OUR CHALLENGE:

Cases of HIV/AIDS among persons 13 and above, by year of diagnosis and race/ethnicity, 2001–2005

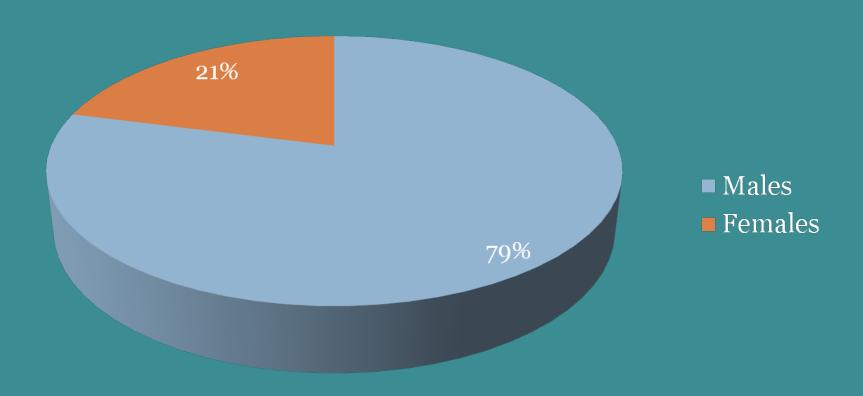


Growth in reported Native AIDS cases, 1997-2007



Cumulative Native reported AIDS cases, by gender, 2007

Adults and Adolescents

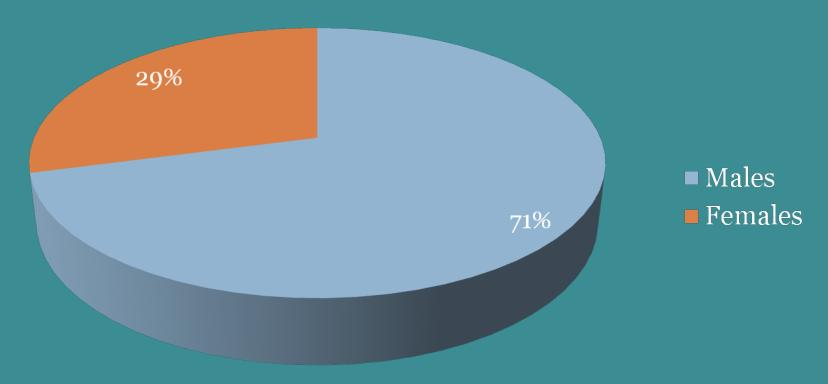


Growth in Native Reported HIV infection cumulative, adult/ adolescents, 2000 - 2007



Cumulative Native reported cases of HIV infection, by gender, 2007





Estimated rates (per 100,000) of HIV/AIDS of adults/adolescents by race/ethnicity, 2004-2007

	2004	2005	2006	2007
Black/African American	97.2	90.4	85.6	96.2
Native Hawaiian/Other Pacific Islander				43.4
Hispanic/Latino(a)	39.0	36.7	33.7	36.9
American Indian/Alaska Native	14.1	13.2	11.0	16.1
White	10.7	10.4	9.6	10.8
Asian	8.9	9.0	8.2	9.3

Small Numbers – Inaccurate Numbers

- Frequent racial misclassification
- Collection of Data
 - Gaps in coordination
 - Lack of trust
 - Poor Surveillance systems
- Natives not getting tested (confidentiality and mistrust)
 - Natives classified as "other"

States **Not** Included in the **CDC** Surveillance Data for 22 States. Red States are those with high **Native Populations**



States Without Surveillance			
State	Population of NA		
Alaska	105,003		
Arkansas	25,699		
California	411,080		
Delaware	4,392		
District of Columbia	2,367		
Hawaii	124,955		
Idaho	22,857		
Iowa	12,010		
Kansas	28,021		
Kentucky	12,808		
Maine	7,899		
Maryland	22,534		
Massachusetts	19,494		
Minnesota	62,645		
Montana	61,916		
Nebraska	19,618		
Nevada	39,003		
New Hampshire	3,947		
New Mexico	192,483		
North Dakota	35,923		
Ohio	34,458		
Oregon	35,061		
Rhode Island	6,305		
South Dakota	68,356		
Utah	38,310		
Vermont	2,485		
West Virginia	3,629		
Wisconsin	56,280		
Wyoming	13,317		
Total	1,472,855		

States not included in the CDC Surveillance for 33 States. Red states are those with high Native populations.

States Without Surveillance			
State	Population of NA		
California	411,080		
Connecticut	14,005		
Delaware	4,392		
District of Columbia	2,367		
Georgia	3,873		
Hawaii	124,955		
Illinois	38,705		
Kentucky	12,808		
Maine	7,899		
Maryland	22,534		
Massachusetts	19,494		
Montana	61,916		
New Hampshire	3,947		
Oregon	35,061		
Pennsylvania	24,897		
Rhode Island	6,305		
Texas	194,616		
Vermont	2,485		
Washington	111,337		
Total	1,102,676		

U.S. Census Bureau State and County Quick Facts 2000: http://quickfacts.census.gov/qfd/

Update to Racal/Ethnic Disparities in Diagnoses of HIV/AIDS -33 States, 2001-2005; http://www.cdc.gov/hiv/resources/reports/mmwr/mm5609a1.htm

So what can we do??



READINESS IS...

The first essential step to making change!!!



SO, WHAT IS COMMUNITY READINESS?

- An issue specific, community specific model of intervention
- Nine stage model designed to facilitate community-based change
- A clear structure for the prevention or intervention process
- A model that builds bridges between systems, peoples, and issues

Process for Using The Community Readiness Model

Identify Issue

- Define "Community"
 - Conduct Key Respondents Interviews
 - Score to Determine Readiness Level
 - Develop Strategies/Conduct Workshops
 - Community Change!

Who Uses Community Readiness?

- Any individual or group who wants to effect healthy
- change in a "community" or organization
 - Concerned community members
 - Community based organizations
 - Administrators
- Researchers who want to compare communities
- Evaluators who need to assess progress pre and post Project Directors who want to increase the
 - potential of effectiveness their strategies organizations who want to look at organizational or system readiness to deal with an issue

Successes of Community Readiness

- It's been used in over 1,000 communities throughout the United States
- It's been used Internationally as well as Nationally
- The manual is being translated into both Chinese and Spanish
- It's been used in the context of research, evaluation, and grass roots efforts
- It has been the focus of over 35 published articles in this country and others.
 - Community Readiness received an award (\$\$\$) from the First Nations Behavioral Health Association as being one of the Ten Best Practices in Native Country.

5th National Native HIV/AIDS Awareness Day

Our Networks Most Successful Collaboration



March 20, 2011

National Native HIV/AIDS Awareness Day (NNHAAD)

The National Native CBA Network was honored to be a part of the planning and development of the first National Native HIV/AIDS Awareness Day which took place on March 21, 2007. This day represents American Indians,

Alaska Natives and Native Hawaiians!



National Native HIV/AID Resources

HOME

ABOUT

NATIVE HIV/AIDS AWARENESS DAY

TESTING RESOURCES

EVENTS

LINKS

CONTACT

Welcome

Lorem ipsum dolor sit amet, consectetur adipiscing elit. Sed tortor justo, tincidunt vel feugiat nec, sagittis et lacus. Nunc iaculis, metus vel rutrum tempus, eros dui facilisis ipsum, ut luctus augue libero sit amet erat. Nullam nulla odio, suscipit sed fermentum in, aliquam et dolor. Nam ac magna in diam aliquam hendrerit et non risus. Donec et enim ac nibh condimentum bibendum a vel eros. Etiam placerat viverra tincidunt, Pellentesque sagittis dolor et odio ultricies non suscipit purus rutrum. Suspendisse mollis portitor neque vitae cursus. Pellentesque porta, metus vitae sollicitudin feugiat, neque augue cursus metus, non lacinia sem eros eget ipsum. Sed sed sem odio. Cras varius vestibulum ipsum, ut sollicitudin elit scelerisque sit amet. Pellentesque rutrum eros eu nisl tempor aliquet. Donec viverra accumsan sem, sit amet lobortis sem sodales at. Nam egestas lacus eu odio aliquet sollicitudin placerat mi portitor. Duis vitae est tortor, eget luctus mi. Quisque interdum, diam in interdum sollicitudin, lorem tortor luctus nibh, ut ultrices metus nulla et elit. Etiam ac sem nisl. Class aptent taciti sociosqui ad litora torquent per conubia nostra, per inceptos himenaeos. In accumsan consectetur mi, vitae congue sem feugiat id. Quisque mattis consequat leo vitae aliquet.

Sed ullamcorper elit vitae enim viverra eu commodo sem varius. Fusce eros lorem, aliquam non ullamcorper ut, molestie volutpat ligula. Phasellus pulvinar convallis tellus, condimentum adipiscing justo dignissim sit amet. Aenean tempor auctor imperdiet. Donec vehicula egestas erat at vehicula. Integer non feugiat justo. Phasellus mattis rutrum libero sed adipiscing. Duis vestibulum sem orci. Mauris posuere egestas pulvinar. Ut eu nulla leo, eu feugiat diam.



National Native HIV/AID Resources

HOME

ABOUT.

NATIVE HIV/AIDS AWARENESS DAY

TESTING RESOURCES

EVENTS

LINKS

CONTACT

Service Provider Information: California

Listed below are resources for service providers in the state of California. Information included on this page include regional Indian Health Service providers, State Health Department (HD), Tribal clinics, Tribal Health Departments as well as urban health programs and non-profit organizations.

To update your information or to submit a request to include your program/organization, please email andrea.israel@colostate.edu.

REGIONAL INDIAN HEALTH SERVICE PROVIDER

California Area Indian Health Services

650 Capitol Mall, Suite 7-100 Sacramento, CA 95814 Phone: (916) 930-3927 Fax: (916) 930-3952

STATE HEALTH DEPARTMENT

California Department of Public Health

Office of AIDS PO Box 997426, MS 7700 Sacramento, CA 95899 Phone: (916) 449-5900 Fax: (916) 449-5909


http://www.cdph.ca.gov/programs/aids/Pages/Default.aspx

TRIBAL HD/CLINICS/URBAN/NON-PROFITS/OTHER

Cabazon Band of Mission Indians Clinic

84-245 Indio Springs Drive Indio, CA 92203 Phone: (760) 342-2593 Fax: (760) 347-7880

Questions Comments




Thank You for Sharing Your Time!!


www.happ.colostate.edu




Our BESAFE Products



Our New BESAFE Poster Targeting Native People






Our New Fact Sheets for BESAFE



Methamphetamine Use & HIV/AIDS Fact Sheet



HIV/AIDS Statistics for AI/AN/NH Fact Sheet



BESAFE Cultural Competency Model Fact Sheet

Our Distance Learning Resource Guide



